

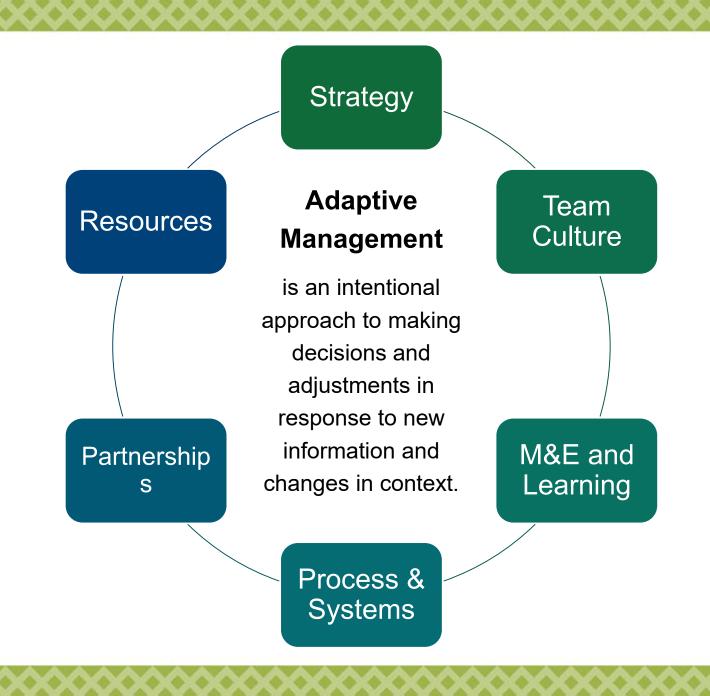
Adaptive Management: Applying What We Learn

Sriju Sharma, Associate Director - Monitoring, Evaluation, Accountability and Learning (MEAL), Save the Children

Christie Getman, Country Director, Mercy Corps

Tim Ogborn, Learning Advisor, IMPEL

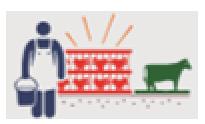
Diana Picon, Resilience and Adaptive Management Senior Specialist, IDEAL




Progress Tracking Tools		On track (+/- 10%)					33
		Pos	Possible areas of concern (+/- < 15			%)	10
XXXXXXXXXXXXXXXXXXXXXXXXXXXXXXXXXXXXXX			Not on track (+/- > 15%)				10
Indicators	FY20	9				Futher Action	
-	Targe	t	Ju	ın-19 🕞	% -		¥
FFP-51a: Number of households benefiting directly from USG assistance under Food for Peace	69705		60461		87%	Review fiel activities w district tea	/ith
FFP-IIa: Number of individuals who have received USG- supported short-term agricultural sector productivity or food security training	4295		4235		99%		
FFP-60: Percentage of participants in USG-assisted programs designed to increase access to productive economic resources (assets, credit, income or employment) that are female	63%		55%		88%	Check all t completed activities a ensure dat	nd
SABAL-I: Number of individuals trained in entrepreneurship and job readiness skills	620		579		93%		_
FFP-23: Value of agricultural and rural loans as a result of USG assistance	893018		1332149	•	149%	Fianancial team to re target logi	view
FFP-24: Number of micro, small, and medium enterprises (MSMEs), including farmers, receiving agricultural-related credit as a result of USG assistance.	17478		18275		105%		

Capacity Assessment





Individuals



Assessment using simple checklist

Categorization

"Good"
- Register

"Average"
- Coaching &
Mentoring

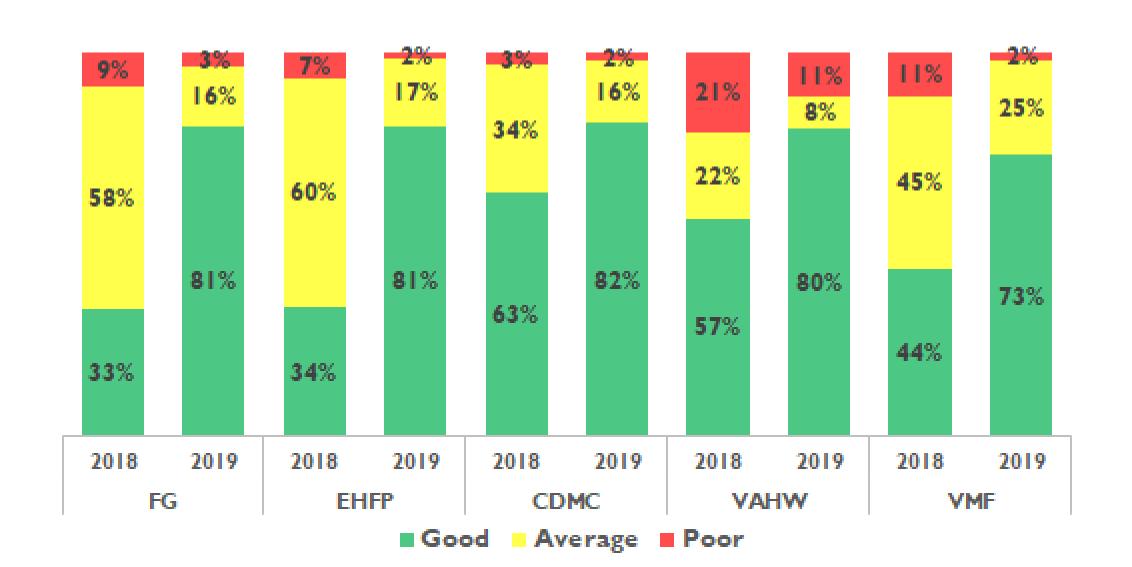
"Poor"
- Intensive
support

Customized Interventions



Improved Capacity – from 2018 to 2019

 ∞



30-minute Break


Before Lunch

- Please take your belongings with you and move to the small group that you want to attend.
- Break will be served outside of each breakout room

• Small groups will begin at 10:45

Recommendations for	Room		
Designing resilience programs in Nepal	Marble Hall (next to Dynasty Hall)		
Managing and implementing resilience programs in Nepal	Across Dynasty Hall		
Strengthening internal (project) and external (government and non-government) resilience capacity in Nepal	Durbar Hall		
Social inclusion in resilience programming in Nepal	Dynasty Hall		

Return to Durbar Hall at 12:15 pm with flip charted recommendations for sharing after lunch



We begin again at 1:30 pm in Durbar Hall

30-minute Break

Need a break?

We begin again at 3:15 pm in Durbar Hall



Moving Forward: Next Steps

Penny Anderson, Activity Director, IDEAL

Moving Forward: Next Steps

1) What are the global applications for our recommendations?

- 2) What can I / my organization do to implement recommendations from this Learning Event?
- 3) What was the most surprising / significant learning that I will take away from this event?
- 4) When I tell people about this event, I will say....

Evaluation

Your Feedback Matters!

Check your email for an evaluation link...click on the link and complete the evaluation

OR

Go to:

http://www.ideal.events/eval



Closing Remarks

Chip Bury, Resilience Team Leader, USAID/Nepal